PARTNERSHIP FOR SOLUTIONS

Better Lives for People with Chronic Conditions

The Clinical Characteristics of Medicare Beneficiaries and Implications for Medicare Reform

Robert A. Berenson, M.D.
Senior Advisor
Academy for Health Services Research and Health Policy

Jane Horvath Deputy Director Partnership for Solutions

Prepared for
The Center for Medicare Advocacy, Inc.
March 2002
Conference on Medicare Coordinated Care, Washington DC.

Introduction

The Medicare program was originally designed in 1965 to mirror the standard health insurance of the times, Blue Cross/Blue Shield which meant coverage for major medical (inpatient hospital coverage) and basic outpatient coverage (doctors and related services). While there have been many changes in health care and the Medicare population in the years since 1965, there are a few important changes in the population that affect how well the program serves its target population.

Advances in medical science and technology – new diagnostic and treatment procedures, new equipment and new pharmaceuticals — allow people to live longer with medical conditions that require on-going care and treatment. Taken together, these facts mean that the fact of the Medicare population has changed. We have a Medicare population that is more elderly and typically has multiple chronic conditions that require on-going care. Unlike its beginnings, the Medicare program now covers people with End Stage Renal Disease and most recently, Amyotropic Lateral Sclerosis (ALS). There is also a younger, disabled population entitled to the program, making up about 13% of the program population. The changed nature of the program population may indicate that the acute, episodic care orientation may no longer be sufficient to address some critical needs of the population.

This paper provides a profile of today's Medicare beneficiaries using the Standard Analytic File for 1999 and the Household Component of the Medical Expenditure Panel Survey (MEPS) from 1996. The focus of the analysis is clinical; we examine medical

service use and diagnosis for chronic conditions rather that functional limitation and long term care needs. ¹ The analysis of SAF service utilization data excludes persons who died during the survey year in an attempt to extract the effect of end of life care on service utilization and costs. This can only be considered a crude adjustment since clearly there were people at the end of life during the survey year who died after the survey year.

To conduct this analysis, we looked at the SAF and MEPS data in two ways. First we broke out utilization by Medicare eligibility status and age. To do this, we broke out and analyzed separately the under 65 year old ESRD, under 65 disabled, and under 65 ESRD with disability, and also examined the 65 and older plus population in increments of 5 years beginning at 65 and grouped the 85 years and over population together. We then looked at the population by number of chronic conditions – all those in each data set with no chronic conditions, one chronic condition, two such conditions, etc. (as determined by claims or self-reported conditions in the case of MEPS). People with five or more conditions were grouped together.

In order to think about care of Medicare beneficiaries with chronic conditions, it is helpful to define, or at least distinguish, among terms. Acute care, most people would agree, is care delivered on an episodic basis to treat or cure acute illness, or to treat acute exacerbations of a chronic condition. The need for long term care arises from a need for human or technological assistance in Activities of Daily Living (ADLs) or Instrumental Activities of Daily Living (IADLs). Often, debilitation stemming from the effect of one, or more than one, chronic condition results in the need for long term care services.

Chronic care is often thought of as the array of services represented by the acute and long term care systems brought together to treat and serve frail elders with chronic conditions. However, chronic care can have a more clinical focus and can be thought of as a gray area *between* acute and long term care services. This approach may be more appropriate for thinking about design of health coverage programs such as Medicare that are medically oriented and are likely to remain so for the immediate future. Chronic care then, can be clinically-oriented, ongoing medical care, management and prevention for people with (multiple) chronic conditions organized to maintain health status, slow disease progression and maintain functional status of the individual.

Chronic Conditions

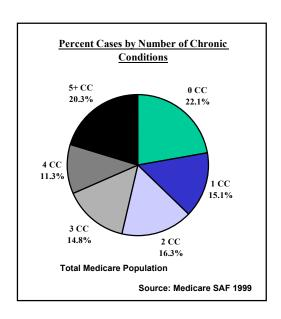
The top five chronic conditions in the Medicare population overall are: hypertension, diseases of the heart, diseases of the lipid metabolism, eye disorders, and diabetes.² There is not a great deal of variability by age or eligibility status in the top disease rankings although some of the variability highlights include the following.

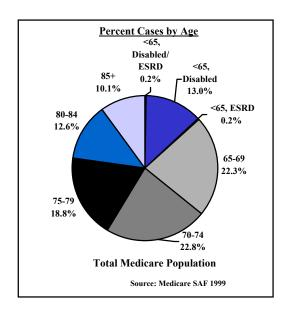
- There is little variability in disease rankings in the 65 to 85 year old populations but some variability in the ESRD and disabled populations relative to the aged population.
- Senility and organic mental disorders are most prevalent in the 85 years and older population but begin appearing among the top 15 conditions in the 75 – 79 year old group.
- Affective disorders are the fifth most prevalent group of conditions for the disabled population but rank 13th for the general Medicare population. Other conditions related to mental health appear more prevalent in the disabled population than in the aged Medicare population.
- Asthma is one of the top 15 most common conditions among disabled Medicare beneficiaries but asthma is not otherwise very prevalent in the Medicare population.

General Prevalence and Cost

About 78% of the Medicare population has at least one chronic condition while almost 63% have two or more. Of this group with two or more conditions, almost one-third (20% of the total Medicare population) has five or more chronic conditions, or comorbidities.

Aged beneficiaries make up at 87% of the program population, 13% are eligible due to disability and under .4% have end stage renal disease. Spending on people with ESRD constitutes just over 3% of program expenditures and spending on the under-65 disabled equals about 11% of program costs.



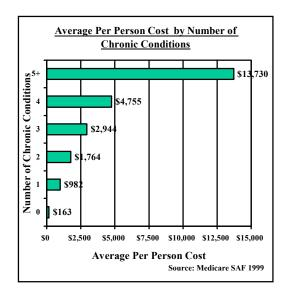


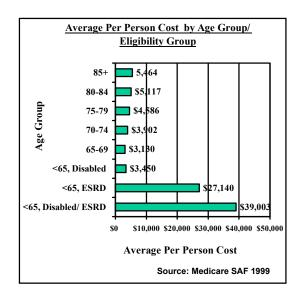
Within the disabled population, the SAF data indicates that 38% do not have a chronic illness (two claims in the year for a condition defined as chronic).³ In general, the prevalence of chronic conditions increases with age – 74% of the 65 to 69 year old group have a least one chronic condition, while 86% of the 85 years and older group have at least one chronic condition. Similarly, just 14% of the 65-69 year olds have five or more

chronic conditions, but 28% of the 85 years and older group have five or more. (Fourteen percent of the people with disability-related eligibility have five or more chronic conditions but 46% of the ESRD patients have five or more.)

Of the Medicare beneficiaries with a chronic condition (78% of all beneficiaries), those aged 70-74 make up the largest proportion of those with one or more chronic conditions – 23%. Those 85 and over are 11% of the total Medicare population with any chronic condition. People with disability-related eligibility are 10% of the chronically ill population. Of total beneficiaries without a chronic condition, the largest segment is the 65-69 year old population, who make up 27% of all those without a chronic condition, followed by the people with disabilities who constitute 23% of the non-chronically ill group. Prevalence of multiple chronic conditions increases with age. Among beneficiaries with five or more chronic conditions, those 80 years and older are 31% of cases whereas they are only 19% of cases with one chronic condition.

Average per beneficiary spending does not vary all that much by age, when viewed against number of chronic conditions. For example, among age-entitled beneficiaries with five or more chronic conditions, average per beneficiary spending is \$13,300 for people aged 65 - 69, and \$13,400 for those 85 and over. For aged beneficiaries with one chronic condition, average per beneficiary spending for those 65 - 69 years old is \$870 while it is \$1,100 for those over 85 years.

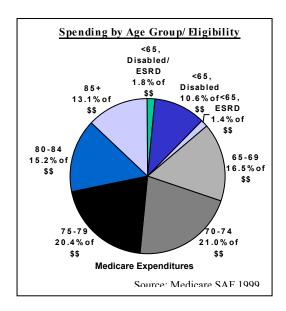


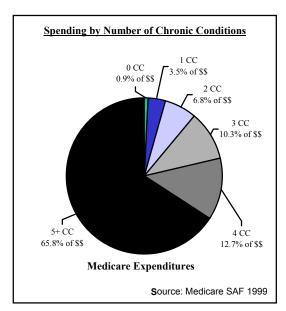


In contrast, there is significant variation in costs when viewed by number of chronic conditions without regard to beneficiary age. Average per person costs for people with no chronic conditions was \$160 (including the under 65 entitled), while the average per person cost jumps to \$13,700 for people with five or more chronic conditions. The average per beneficiary spending across all ages and eligibility groups is \$4,200. Per beneficiary spending increases more than 2 ½ times between two and four chronic conditions, and nearly triples again from four to five chronic conditions.

People with one chronic condition are 15% of the Medicare population but only 3.5% of the spending. People with 3 chronic conditions are also 15% of the population but 10% of the spending. People with 5 chronic conditions are 20% of the population but 66% of program spending. (This analysis remains essentially unchanged when the ESRD and disability groups are removed from the calculations. Because they are about 13% of the total beneficiary population but the bulk of this group, those with disabilities, have

average utilization and spending that tracks the younger segments of the age-related eligibility group.)





Average per person spending for the age-entitled beneficiaries varies very little within among those with one chronic condition. This is true in each grouping of people by number of chronic conditions. In general there is an increase in average per beneficiary spending as age increases.

Inpatient Utilization

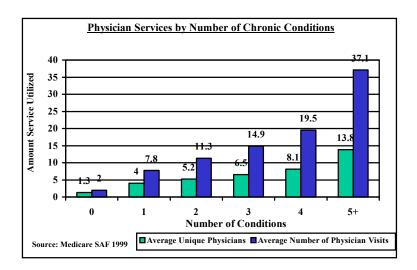
Inpatient utilization does not vary all that much by age although it does vary significantly for groups not eligible by age. The average length of stay (LOS) for all beneficiaries is 10.3 days and 19% of the population has an inpatient stay. ESRD beneficiaries have much higher rates of hospitalization and longer lengths of stay than aged beneficiaries.

When we examined the service utilization by number of chronic conditions, a strong pattern emerged of increasing costs and utilization as the number of conditions increase. Fifty-five percent of beneficiaries with five or more conditions experienced an inpatient

hospital stay compared to 5% for those with one condition or 9% for those with two conditions. Inpatient days per thousand beneficiaries jumps from 335 days for those with one condition to over 7000 days per thousand among those with 5 or more conditions. The average days per thousand across all beneficiaries was 1944 (1833 if the under-65 are excluded).

Physician Services

In terms of physician visits, the average beneficiary has just over 15 visits annually and sees 6.4 unique physicians in a year. ESRD-eligible beneficiaries see 13 unique physician and have almost 38 visits annually while disability-related eligibles average 5 unique physicians and have an average of 13 visits annually. In contrast, people who are 85 years and older have almost 18 visits in a year and see 6.9 different doctors. Like inpatient services, physician service use is highest for those aged 80 – 84 years old; they have just over 18 visits with just over 7 different unique doctors.



Once again, a more compelling pattern becomes apparent when physician service is evaluated against numbers of chronic conditions. Comparing usage by age, there is an

increase of 40% in the number of physician visits by people aged 85 and older relative to visits by people aged 65 - 69. In contrast, there is almost a four-fold increase in visits by people with five chronic conditions compared to visits by people with one chronic condition. The number of unique physicians seen increases almost two and half times for people with five or more chronic conditions relative to those with just one chronic condition.

Prescription Drug Utilization

Because Medicare does not cover outpatient prescription drugs, we used the MEPS 1996 Household Component to look at usage. We analyzed reported prescriptions for those under 65 who reported being enrolled in Medicare for at least six months during the survey period, and looked at the people at least 65 years old, grouped into increments of five years. An important caveat to this analysis is that the public use file provides information on all prescriptions filled – including free samples and refills. It is not possible to easily disentangle numbers of unique prescriptions from the data file. We did not adjust the file to extract out those who did not complete the survey because it is not certain that they died and because prescription drug use may not follow the same pattern of increased intensity in the last months of life as hospital and physician services do.

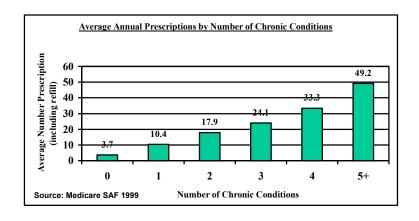
Using MEPS 1996, we found that the average Medicare beneficiary fills almost 20 prescriptions (19.7). Within this average, the under 65 year old population fills on average 26.3 prescriptions and those 65 years and older fill 19.1 on average. We found that beneficiaries with no chronic conditions fill an average of 3.7 prescriptions per year while those with any chronic conditions fill an average of 22.7. Among those with any

chronic conditions, there is a relatively small difference between the under 65 and over 65 groups – 28.2 prescriptions versus 22.1 prescriptions respectively.

The utilization among the under 65 year old population generally slightly exceeds the utilization of the 85 year old and over population. This is true in all categories but the differential is greatest among those with either one or five chronic conditions. It is also interesting to note that, in contrast to service utilization patterns, prescription drug utilization is higher for those 65 - 69 with two or more chronic conditions than it is for those 85 years old and older. The data do not provide many clues as to why this may be the case.

While there are some interesting highlights in the age-related analysis, once again the stronger trends become obvious when the data are viewed through the lens of number of chronic conditions.

- Average annual prescriptions filled jumps from 3.7 for all people studied with no chronic condition to 49.2 for people with five or more chronic conditions.
- Growth in usage between those with no chronic conditions and those with one chronic condition is over 180 percent from 3.7 to 10.4 prescriptions filled.
- Usage grows 72% between one and two chronic conditions, from 10.4 to 17.9 prescriptions filled.
- There is a 48% growth in average annual usage between four and five chronic conditions (33.3 to 49.2).



Unlike other utilization, there are some interesting findings when one examines the data by age group and number of chronic conditions. As mentioned earlier, prescription drug usage increases are most significant between people with no chronic conditions and those with one chronic condition. Within this growth, the increase is highest for those aged 65 to 69 years old where there is a 300% increase in prescriptions filled from those with no chronic condition to those with one chronic condition. For the under 65 year old Medicare population, usage increases 87% between zero and one chronic condition; usage increases most substantially for this group again between four and five or more chronic conditions (83%). Increased usage among the 85 years and older population between zero and one chronic condition is 138%. For this age group, usage growth rates slow or steady to between 30% and 45% in average number of prescriptions filled with each additional chronic condition.

Even though the average annual number of prescriptions filled increases in number with each additional chronic condition for all age groups, the percentage growth is uneven. The percentage growth in average annual number of prescriptions declines between four and five chronic conditions (relative to the percentage growth among other chronic condition groupings) for the 75 - 79, 80 - 84, and 85 years and older groups whereas the percentage growth steadily increases for the under 65, 65-69, and 70 - 74 year old groups relative to other groupings of chronic conditions. It is not clear from the data why relative usage declines among the oldest while co-morbidities increase.

Utilization and Care Coordination

So what does all this information mean for beneficiaries and for the program that serves them? There are indications in the data that there is a lot of care provided to beneficiaries with chronic conditions – particularly those with multiple chronic conditions. There are also indications that the care may not be well-coordinated and that for beneficiaries with multiple chronic conditions there are adverse outcomes.

Researchers at Johns Hopkins (Wolff and Starfield, unpublished) have found that as the number of chronic conditions increase, so too do the number of inappropriate hospitalizations for illnesses that could have received effective outpatient treatment (Ambulatory Care Sensitive Conditions). Per 1000 beneficiaries, these hospitalizations increase from seven for people with one chronic condition to 95 for beneficiaries with five chronic conditions, and jumps again to 261 for people with 10 or more chronic conditions.⁵

Given that beneficiaries are receiving many medical services, it may be reasonable to speculate that greater coordination is needed particularly for those with multiple or comorbid, conditions. It may be that different providers are recommending conflicting treatments that result in poor outcomes including adverse drug events. It could be that one condition is receiving treatment while other chronic conditions go unattended and then flare up into acute episodes. The work of Wolff and Starfield seems to indicate that people with multiple chronic conditions careen from one acute exacerbation to another, a result of a series of unattended co-morbidities.

Implications for Medicare Program Reform

The data compellingly document that Medicare is a program for people with one or more chronic conditions. Yet, the structure of Medicare was modeled after indemnity insurance programs in existence when Medicare was enacted into law in 1965 and was not designed to care for people with chronic conditions.

In his seminal article, "Uncertainty and the Welfare Economics of Medical Care," Nobel laureate Kenneth Arrow, writing in 1963, discussed the issue of "moral hazard" in insurance. (Arrow) That is, "what is desired in the case of insurance is that the event against which insurance is taken be out of the control of the individual." Otherwise, "moral hazard." Arrow emphasized that insurance is more valuable the greater the uncertainty of the risk being insured against, the reason, he explains, for putting greater emphasis on insurance against hospitalization and surgery than other forms of medical care.

In this context, Arrow commented specifically on the merits of insurance against chronic illness. "On a lifetime insurance basis, insurance against chronic illness makes sense, since this is both highly unpredictable and highly significant in costs. Among people who already have chronic illness, or symptoms which reliably indicate it, insurance in the strict sense is probably pointless."

Passed less than two years after Arrow's article, Medicare reflected the indemnity insurance model of covering unanticipated and unwanted events and not aspects of care that are predictable and desirable for patient and provider. Over time, of course, the traditional

Medicare program has evolved somewhat to better reflect the growing reality that the program in many ways provides a social insurance-based pooling mechanism for prepaying for predictable medical services and is not just an insurance program in the "strict sense." Nevertheless, despite coverage for specific prevention services in statute, limited coverage for patient education, such as for diabetes, and a modest reorientation of the physician fee schedule to better compensate so-called evaluation and management services, the program maintains an indemnity insurance orientation that does not support improved forms of care for the large majority of beneficiaries who have chronic conditions.

In the fee for service environment, care for beneficiaries with chronic conditions can be characterized "as fragmented and poorly coordinated across multiple health care providers and multiple sites of care. Evidence-based practice guidelines have not always been followed, nor have patients been taught how best to care for themselves. These shortcomings are particularly true for patients served under reimbursement systems in which providers lack incentives for controlling the frequency, mix, and intensity of services, and in which providers have limited accountability for the outcomes of care." (CMS web site)

Wagner and colleagues have identified a number of elements of a Chronic Care Model.

(Wagner) The new interventions cluster in six areas: health care organization, community resources, self-management support, delivery system design, decision support, and clinical information systems. Some of these elements are not directly related to Medicare payment policy, but a few depend crucially on the ability to achieve adequate compensation. For example, in the area of patient self-management, the acquisition of patient self-management

skills occurs outside of clinical encounters and involves personnel who are not reimbursed under Medicare payment rules. Similarly, delivery system design requires the coordinated actions of multiple caregivers, including clinical case manager functions, performed by chronic disease nurses or pharmacists, again, non-reimbursable activities under current rules.

Even straight-forward and desirable use of telephone contact – or email — to enhance appropriate patient follow-up to treatment regimen cannot easily be covered in an indemnity insurance context because of concerns about relatively high administrative costs to process telephone call claims, potential fraud and abuse, and potentially high use patterns for such an easily assessed and desired intervention, i.e., the results of moral hazard.

The Potential of Capitation

Even in 1965, when Medicare was enacted, there were alternative financing and organizational approaches that combined service delivery and insurance, the so-called prepaid group practices, such as Kaiser-Permanente and Group Health Cooperative of Puget Sound. In some ways, these organizations are better positioned to administer services for patients with chronic conditions than the traditional fee for service program. One of the main reasons is that they rely on capitation as a financing mechanism, rather than piece-meal payments to each individual provider that might be involved in the care of patients. "In a capitated environment, organizations bearing financial risk have strong financial incentives to identify their high-risk members early and to provide them with special care designed to optimize their health and avert health-related crises. They have longer-range

incentives to promote continued good health among older enrollees who are not chronically ill." (Boult, 1999)

Capitated plans can be much more flexible than the traditional Medicare program in establishing innovative services, and many of the innovative programs for patients with chronic disease have been based in health maintenance organizations. Unfortunately, capitated risk-contracting in Medicare is not doing well at this time – for reasons that go well beyond the scope of this paper. One of the basic problems is that the Section 1876 risk-program and its successor, Medicare + Choice, were designed to reward plans caring for relatively healthy beneficiaries who were attracted to plans offering additional benefits beyond the statutory Medicare benefits. Although theoretically, development and implementation of a powerful, health status-based, risk adjustment method would give health plans incentives to actively market to beneficiaries with chronic diseases, currently, difficult implementation issues makes the future of risk adjusted payment to health plans uncertain. Indeed, the future of the Medicare+Choice program is uncertain, and the logic of capitation as a primary vehicle for stimulating innovation in care for the chronically ill unproved in Medicare

Within the traditional fee for service program, two sets of demonstrations targeted to beneficiaries with chronic disease are getting started. On January 19, 2001 CMS announced selection of 15 demonstration sites under the Medicare Coordinated Care Demonstration, authorized by the Balanced Budget Act of 1997. Providing case management and disease management services, organizations will provide "comprehensive planning, patient"

education, and ongoing monitoring between doctor visits to improve self-care... In addition, some of the projects will offer participating beneficiaries additional benefits aimed at removing barriers to prompt medical care, such as coordinating with community-based services, transportation, assistance with medications, non-covered home visits, and medical equipment." (CMS website)

The Medicare, Medicaid and State Child Health Insurance Program Benefits Improvement and Protection Act of 2000 (BIPA) set up an additional demonstration program testing disease management programs for beneficiaries with advanced-stage congestive heart failure, diabetes, and coronary heart disease. CMS recently solicited applications under this program, which could result in three awards covering up to 30,000 beneficiaries at a time. Prescription drugs would be covered under these demonstrations and the demonstrations would be required to meet strict budget neutrality requirements.

The coordinated care and disease management demonstrations importantly focus on organizational accountability for caring for beneficiaries with chronic conditions, trying to achieve in the fee for service program the kind of program innovation that some prepaid group practices have accomplished.

Incremental Improvements in the Traditional Program

There may be opportunities for some program enhancements that would represent incremental improvements in the traditional indemnity-oriented Medicare program. As documented earlier, the majority of beneficiaries have one or more chronic diseases. Some

have called for a range of services to be available to beneficiaries who have a certain number of ADL or IADL limitations. Although reflective of functional status, basing eligibility on ADLs has certain drawbacks. First is the fact that ADLs and IADLs are typically measures of the need for personal assistance, i.e., measures of the need for long-term care. But Medicare does not provide long term care services, but rather medical services. It would be difficult for a program with an acute/subacute care statutory basis to adopt and implement a long-term care eligibility standard. Second, consistent with the need to assure equitable access to covered benefits, eligibility should not be predicated on an assessment conducted by specialists, in this case, geriatricians, or institutions that are not generally and widely available. Rather, eligibility should be determined by commonly accessible physicians who may well lack specialized expertise. The general physician would not be able to assess or authorize services based on ADL/IADLs and might be even less able to document clearly a decision that would withstand review.

Rather than using ADLs, we would recommend considering eligibility for additional benefits based on clinical status, as is done in the current program. For purposes of discussion, beneficiaries with four or more serious chronic conditions could be the target group. It might well be that further analysis would permit creation of a subset of chronic conditions that are associated with higher costs and would become the conditions that determine eligibility for additional payment or services. Consistent with planned implementation of health status based risk adjustment in the M+C program, physicians would be expected to identify patient diagnoses through assessment and documentation, within their scopes of practice.

A clinical condition based approach could more readily predict the numbers of eligible and better anticipate program costs than one based on measures of functional status.

For beneficiaries who qualify based on the presence of the requisite number of serious conditions, higher payments for office based care would be made. This enhanced payment could be billed by any and all unique physicians who see the patient for each office visit. The higher payment would more generously compensate physicians for the greater amount of time they and their staffs need to care for patients with serious chronic conditions and to coordinate with other treating physicians and other professionals who are caring for the patient.

Unlike a broad based payment available to all physicians, a more targeted approach might be a clinical case management model whereby a treating physician accepts added responsibility to coordinate the clinical care provided by all treating physicians. In the managed care environment, this approach has received the pejorative appellation of a "gatekeeper," because of the emphasis on requiring the designated physician to approve all referrals to specialists and for many ancillary tests and procedures.

Medicaid has a parallel mechanism called the Primary Care Case Manager (PCCM) model. In Medicaid, a beneficiary selects or is otherwise assigned to a primary care doctor who acts as a care coordinator and primary care provider. The model has changed somewhat since it was first implemented in Medicaid and in some cases the care management aspect has been weakened over time, but it may still have relevance for needs in the Medicare program.

Physicians in this role are paid in one of two ways: a monthly per head management fee which is separate and apart from billing for specific services rendered, or a monthly capitation to the physician for a range of primary care services and the care coordination activities.

A number of design issues would have to be considered in applying a PCCM-type approach to Medicare. Whereas these programs are typically required in managed care and in Medicaid applications, the strong Medicare tradition would be to make it voluntary for the beneficiary, perhaps in exchange for reduction of some cost-sharing obligations or discount off of the part B premium. Although the desirability of having a single physician coordinate care might be relevant for all Medicare beneficiaries and might be promoted in program guidance and educational materials, specific reductions in cost-sharing requirements might be limited to those with a certain number of chronic conditions, as discussed above.

For their part, physicians could participate to the extent that they agreed to follow certain administrative procedures to track and monitor all aspects of a beneficiary's care, act as a referral, receive and coordinate clinical reports from others involved in the patient's care, maintain a robust medical record and be available to provide greater consultation time surrounding a qualified beneficiary's care. An outstanding issue is whether specialists who agree to these requirements would be designated as the case managing physician for Medicare beneficiaries, given the prevalence of certain chronic conditions that are commonly cared for by specialists, e.g., cardiologists. Inserting another physician – a primary care physician – into the mix of specialists already caring for a beneficiary with

multiple chronic conditions may not be warranted if one of the specialists is willing and able to carry out the coordination functions this model requires.

A logical payment approach for Medicare would be a monthly capitation fee for care management services, in addition to standard fee for service reimbursements for discrete physician services that are reimbursed under the Medicare fee schedule. An alternative would be to bundle standard primary care services into a much larger monthly capitation amount. Medicare actually has experience with monthly capitated payments for covered physician services in the payment system for renal physicians under the ESRD program. As alluded to above, capitation provides greater flexibility than fee for service payment and may be more conducive to implementing delivery system innovation, along the lines of the Chronic Care Model, outlined above. However, primary care capitation can have untoward incentives to stint on care and, depending upon whether capitated physicians are at risk for referrals and hospitalizations, may have an incentive for inappropriate referrals.

One approach would be to pay a monthly capitation care management fee to designated physicians while maintaining fee for service reimbursement for discrete physician services for physicians practicing in solo and small group practice, while encouraging the expanded capitation option for physicians practicing in large, multispecialty group practices that have the administrative infrastructure and financial wherewithal to manage larger capitation amounts.

Under either payment structure, the model would require some sort of provider designation such that participants would have to meet certain standards for care, quality, and administrative capabilities. Because only one provider can be paid for the clinical care management of a particular patient, more administrative capabilities may be required of the carriers, although the precedent already exists in limiting services under the traditional program for those enrolled in M+C.

Beyond administrative structures that can facilitate greater coordination of clinical care, it may be appropriate specifically to consider benefit design that can facilitate greater clinical care coordination and management. One such approach would be a modified, home visit type of benefit. The current home health benefit is for people in need of extended home nursing and personal care services and who meet a technical definition of "homebound." The current 60-day episode of care payment reflects the extended nature of the benefit.

There may be need, however, for another type of benefit that is not as extensive or intensive as the current home health benefit. Although current rules require direct physician supervision of ancillary personnel seeing Medicare patients, such direct supervision is not practical in some circumstances. Physicians have said it would be helpful to clinical care if they could authorize their office nurses or physician assistants to periodically conduct home visits to check on patients. This benefit, then, would be limited in scope to infrequent medical monitoring when a patient is not able to come to the office due to temporary or otherwise acute health conditions but allows the physician more direct knowledge of health status and functioning than a service delivered through a separate agency.

Limitations might need to be placed on the benefit, perhaps by allowing a limited number of visits per beneficiary times per year, by defining the qualifications of practitioners who might make such home visits, and by restricting services, perhaps to medical assessment, medical monitoring, and medication management. Further, the visits might be limited to follow-up associated with acute exacerbations of chronic conditions, or to periods when a patient's treatments have been altered due to a change in health status.

This benefit is not intended to replace the home health benefit but rather is intended to be a limited tool by which physicians can better coordinate care. The benefit needs to be crafted in such a way that it provides a useful tool for greater clinical care coordination and so that it does not spawn a new cottage industry. In addition, payment for any such benefit would need to recognize differential costs and efficiencies between rural and urban areas. Although the coordinated care and disease management demonstrations correctly are designed to implement broad-based coordination, it is likely that information gained in the demonstrations would assist in crafting specific specifications for this narrow expansion permitted home visits.

Summary

The paper attempts to show that there is a current mismatch between the chronic care related needs of the majority of Medicare beneficiaries and the historical structure of the Medicare program that is grounded in a model of indemnity insurance. Although the more innovative changes in the program would involve moving toward organizational

accountability for caring for beneficiaries with chronic conditions, through capitated payments -- either for all covered services or for the services specifically related to care coordination activities -- such changes will depend upon results of demonstrations, some of which have recently been initiated. In the meantime, we recommend incremental changes within the structure of the current program that would better recognize the needs of beneficiaries with multiple chronic conditions.

_

¹ Chronic conditions are defined as conditions that are expected to last a year or more, limit what one can do and/or require ongoing medical care. To operationalize this definition, Johns Hopkins University convened two physician panels to determine which ICD-9 codes met the definition. SAF and MEPS data were then analyzed with the designations of conditions. People were generally counted as having a chronic condition if there were at least two claims in the year for the same diagnosis, where the diagnosis met the definition. Our claims analysis tracks chronic illnesses more accurately than it tracks all chronic conditions because chronic conditions in our definition can include those that result in activity limitations but do not necessarily require on-going medical care (defined as two claims in a year).

² The top 15 most common chronic conditions in Medicare are: hypertension; diseases of the heart (including coronary atherosclerosis and congestive heart failure, cardiac disrhythmia, among others); disorders of the lipid metabolism (including hyperlipidemia and pure hypercholesterolemia among others); eye disorders (including senile nuclear sclerosis, senile cataract, glaucoma among others); diabetes mellitus; non-traumatic joint disorders (including osteoarthritis and rheumatoid arthritis among others); thyroid disorders (including hypothyroidism and thyrotoxicosis among others); COPD and bronchiectasis (including chronic airway obstruction and chronic bronchitis among others); diseases of the male genital organs; diseases of arteries, arterioles, and capillaries (including peripheral vascular disease, atherosclerosis of extremities or aorta, among others); senility and organic mental disorders (including Alzheimer's and senile dementia among others); spondylosis, intervertebral disc disorders, and other back problems: affective disorders (including neurotic depression, major depressive disorder among others); osteoporisis; diseases of the urinary system; viral infection (chronic); chronic ulcer of the skin; other connective tissue disease; other nutritional, endocrine, and metabolic disorders; other endocrine disorders; nutritional deficiencies; anemia, schizophrenia and related disorders; anxiety, somatoform, dissociative, and personality disorders; other nervous system disorders; cerebrovascular disease (including cerebral atherosclerosis among others); asthma.

³ Claims analysis based on ICD-9 codes does not count as having a chronic illness, people with disabilities or activity limitations who do not require on-going medical care. There are people with disabilities who do not require on-going medical care as defined in our research parameter of having two claims in a year for the same chronic condition.

⁴ This number of unique physician visits is 6.7 when people who died are included and is 4.6 when only outpatient settings among the age-entitled are included in the analysis.

⁵ This analysis includes only age-eligible beneficiaries.

References

Arrow, KJ, "Uncertainty and the Welfare Economics of Medical Care," The American Economic Review, vol. LIII (5) 941-973, Dec. 1963.

Boult C, Kane RL, Pacala JT and Wagner EH, "Innovative Healthcare for Chronically Ill Older Persons: Results of a National Survey," The American Journal of Managed Care, vol. 5(9), 1163-1172, Sept, 1999.

Centers for Medicare and Medicaid Services website. www.HCFA.gov/research/projdfs.htm (assessed 4 March 2002)

Wagner EH, Austin BT, Davis C, et. al. "Improving Chronic Illness Care: Translating Evidence into Action," Health Affairs vol 20 (6), 64-78, Nov-Dec 2001.